Voting in the local elections in England on 2 May 2024

Everything you need to know about voting in the local elections



The Electoral Commission

Contents

Introduction How do I register to vote?	2
	2
Which election am I voting in?	4
ID for voting Applying for a Voter Authority Certificate	
Other ways to vote	13
More information	17
Words used in this easy read	20

Introduction



On Thursday 2 May 2024 there will be local elections in some parts of England.



This document tells you what you need to do to be able to vote at the local elections.



How do I register to vote?

Before you can vote in an election, you must register to vote.



If you have moved to a different address



or changed your name since you registered



you will need to update your details.



You can register to vote, or update your details on the Government's website (https://www.gov.uk/register-to-vote)



or you can fill in a paper application form.



If you:

- need help to register to vote
- need help to update your details
- or want a paper application form



contact your local council.



by email <u>elections@mansfield.gov.uk</u>

or phone our helpline on **01623 463345**.



Which election am I voting in?

Police & Crime Commissioner elections and Combined County Authority Mayor elections are taking place on Thursday 2 May 2024.



To find out if there are elections where you live, go to the <u>Electoral Commission's</u> <u>website</u> (https://www.electoralcommission.org.uk/voter)



or phone our helpline on **0800 328 0280**

ID for voting




You will need to take photo ID with you when you vote at a **polling station**.



You will need to show 1 form of ID from this list:

- passport
- driving licence (a provisional licence is ok)
- identity card with **PASS mark**
- biometric immigration document
- defence identity card



Some concessionary travel cards and some national identity cards are ok.



If your photo ID is out of date, it is ok to use it if the photo still looks like you.



For more information about what you can use as photo ID, go to the <u>Electoral</u>

<u>Commission's website</u>

(https://www.electoralcommission.org.uk/voterID)



or phone our helpline on **0800 328 0280**



If you do not have any of the ID on the list,



or you are not sure if your photo ID still looks like you



you can apply for a **Voter Authority Certificate**.



A Voter Authority Certificate is free.



You will be able to use your **Voter Authority Certificate** as photo ID when you vote at a **polling station**.



Applying for a Voter Authority Certificate

You need to be registered to vote before you can apply for a **Voter Authority Certificate**.



If you need a **Voter Authority Certificate** to vote in the elections in England on 2 May 2024,



you must apply for the certificate by 5pm on Friday 26 April.

It is a good idea to apply as soon as possible in case your local council needs to check any details with you.



You can apply for a **Voter Authority Certificate** online on the Government's
website (https://www.gov.uk/apply-forphoto-id-voter-authority-certificate)



or by filling in a paper application form.



If you need help to apply for a **Voter Authority Certificate**, or want a paper application form



contact your local council.



By email <u>elections@mansfield.gov.uk</u>




or phone their helpline on **01623 463345**.



When you apply for your **Voter Authority Certificate**, you will need to know your:

- name
- address
- date of birth



It is a good idea if you know your National Insurance Number when you apply for your **Voter Authority Certificate**.



You can apply for a **Voter Authority Certificate** if you do not know your
National Insurance Number.



If you do not know your National Insurance Number, your local council will contact you to ask for something else to prove your identity.



When you apply for a **Voter Authority Certificate**, you will need to send a photo with the form.



There are rules about the photo you can send.



The rules are like the rules for a passport photo.



If you do not have a photo which keeps to the rules, your local council can take a photo for you.



To find out more about the rules for the photo, go to the <u>Electoral Commission's</u> <u>website</u> (https://www.electoralcommission.org.uk/voterID)



or phone our helpline on **0800 328 0280**.

Voting at the polling station



When you arrive at the **polling station**, a member of staff will ask you for your name and address.



They will look for you on the voting register.



They will ask for your photo ID.



If they are happy with your photo ID, they will give you your **ballot paper** and let you know where you can fill it in.



There will be a private area at the **polling station** where staff can look at your photo ID.



If you want the staff to look at your photo ID in the private area of the **polling station**, let them know when you arrive at the **polling station**.



If you need any help when you are at the **polling station**, please ask the staff.

Other ways to vote



Voting by post

If you want to vote by post, you will need to fill in an application form.



Your local council must have your form by 5pm on Wednesday 17 April 2024.



You do not need to have photo ID to vote by post.



Your ballot paper will arrive in the post.



Fill in the **ballot paper** and send it back to your local council in your postal vote pack.



Your local council must have your postal vote pack by 10pm on Thursday 2 May.



If there is not enough time to post your postal vote pack, you can take it to your **polling station** or local council office on Thursday 2 May.

You will need to fill a form in if you do this.



Voting by proxy

If you want to vote **by proxy**, you will need to fill in an application form.



Your local council must have your form by 5pm on Wednesday 24 April 2024.



The person you choose to vote for you will need to go to your **polling station** to vote.



They will need to show their photo ID.



They will not need to show your photo ID to vote for you.



If you cannot go to the **polling station** because of an emergency, you can apply for an emergency proxy until 5pm on Thursday 2 May.



For more information, or to get a postal or proxy application form, go to the Electoral Commission's website (https://www.electoralcommission.org.uk /voter)



or phone our helpline on **0800 328 0280**.

More information



If you have any questions about:

- registering to vote
- photo ID
- how to apply for a Voter Authority
 Certificate
- or would like this information in a different format,



go to the <u>Electoral Commission's website</u> (https://www.electoralcommission.org.uk/voter)



or phone our helpline on **0800 328 0280**.



You can also scan the QR code below. The QR code will take you to the Electoral Commission website.





You might want to use the checklist below to check you are ready to vote in the local elections in England on Thursday 2 May 2024.



Have I registered to vote?

April

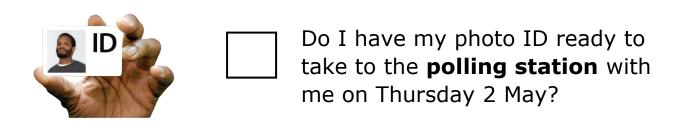
16

You must register to vote by 1 minute before midnight on Tuesday 16 April.





You must apply for your **Voter Authority Certificate** by 5pm on Wednesday 26 April.






This document has been produced by the Electoral Commission.



The Electoral Commission makes sure that elections in the UK run properly.



Words used in this easy read

ballot paper The piece of paper you fill in to vote.



by proxy If you do something by proxy, you are doing it for someone else. If you vote by proxy, it means you ask someone you trust to vote for you.



PASS mark PASS stands for Proof of Age Standards Scheme. If an organisation has an ID card with a PASS mark, it means that the organisation has been checked. The police think the PASS mark is a good idea.



polling station The place you go to vote in an election.



Voter Authority Certificate A free document you can get to use as photo ID for voting in an election.